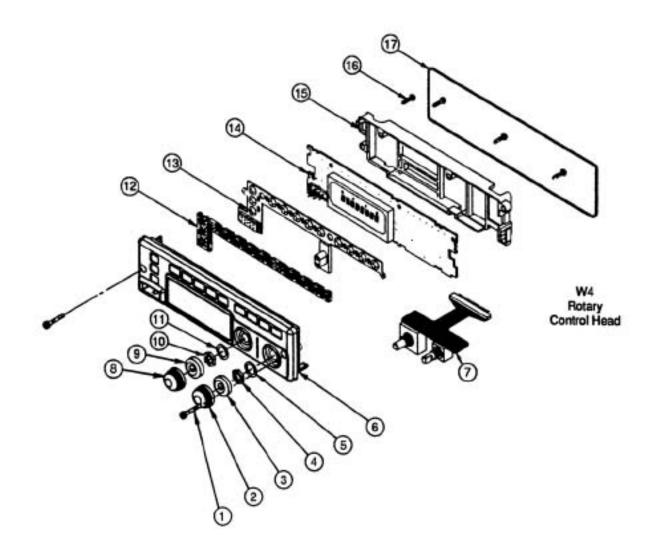
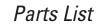




Parts List







W4 Rotary Control Head

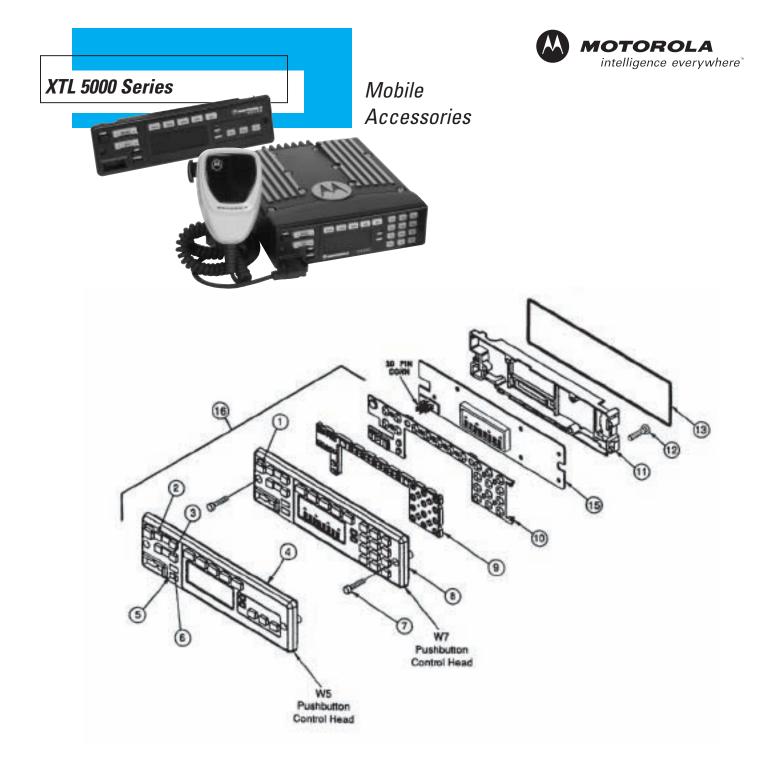
REF.		
 NO.	PART NO.	DESCRIPTION
1	0380077M07	Screw, control head mounting (qty 2)
2	3602113Z05	Knob, volume control
3	3205805V01	Gasket, W4 shaft (qty 2)
4	0284218M01	Nut, volume switch
5	0484219M01	Lockwasher, volume switch
6	1502117Z07	Housing, front cover (mobile)
	or	
	1502117Z08	Housing, front cover (motorcycle)
	or	
	1502117Z10	Housing, front cover (motorcycle)
	or	
	1502117Z11	Housing, front cover (motorcycle)
	or	
	1502117Z12	Housing, front cover (rear)
7	0102709J83	Assembly, volume and rotary switch
8	3602113Z03	Knob, mode control

REF. NO.	PART NO.	DESCRIPTION
9	3205805V01	Gasket, W4 shaft (qty 2)
10	0284218M02	Nut, mode switch
11	0484219M02	Lockwasher, mode switch
12	6105129X01	Lightpipe
13	7505128X01	Keypad
14	AAHN4045_	Assembly, circuit board (mobile)
	or	
	PMLN4019_	Assembly, circuit board (motorcycle)
15	4302112Z02	Spacer, internal
16	0310945A14	Screw, machine (qty 4)
17	3280289L02	Gasket, housing

Notes: _ = The latest version kit. When ordering, refer to your specific kit for this suffix letter.

The HKN4356_ Radio Cable is used to remote mount the W4 Control Head. Universal Crypto Module (UCM) part numbers and descriptions are listed in the Encryption chapter of the service manual.







Parts List

W5 and W7 Pushbutton Control Head

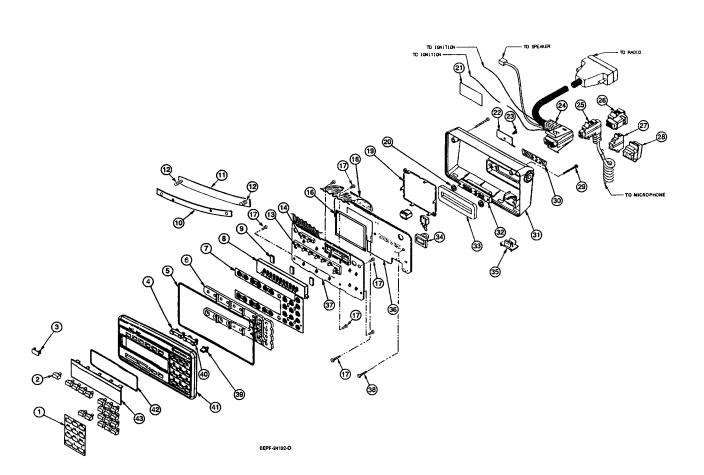
REF.			REF.		
NO.	PART NO.	DESCRIPTION	NO.	PART NO.	DESCRIPTION
1	3880227M04	Switch, On/Off cap	15	HLN6396_	Board, control head (mobile)
2	3880009P01	Switch, mode rocker		or	
3	3880009P02	Switch, volume rocker		HLN6563_	Board, control head (motorcycle)
4	1580020S17	Housing, W5 front cover (mobile)	16	0180049S09	Assembly, W5 front cover (mobile)
	or			or	
	1580020S19	Housing, W5 front cover (motorcycle)		0180049S11	Assembly, W5 front cover (motorcycle)
	or			or	
	1580020S23	Housing, W5 front cover (motorcycle)		0180049S13	Assembly, W5 front cover (motorcycle)
	or			or	
	1580020S25	Housing, W5 front cover (motorcycle)		0180049S15	Assembly, W5 front cover (motorcycle)
	or			or	
	1580020S27	Housing, W5 front cover (rear)		0180058T16	Assembly, W5 front cover (rear)
5	3880092J05	Pushbutton, HOME		0180049S08	Assembly, W7 front cover (mobile)
6	3880092J05	Pushbutton, DIM		or	
7	0380077M07	Screw, (qty 2)		0180049S10	Assembly, W7 front cover (motorcycle)
8	1580020S16	Housing, W7 front cover (mobile)		or	
	or			0180049S12	Assembly, W7 front cover (motorcycle)
	1580020S18	Housing, W7 front cover (motorcycle)		or	
	or			0180049S14	Assembly, W7 front cover (motorcycle)
	1580020S22	Housing, W7 front cover (motorcycle)		or	
	or			0180049S15	Assembly, W7 front cover (rear)
	1580020S24	Housing, W7 front cover (motorcycle)			Item 16 includes items 1, 2, 3, 4 or 8, 5, 6,
	or				9, and 10
	1580020S26	Housing, W7 front cover (rear)			
9	6180017S01	Lightpipe			kit. When ordering, refer to your specific kit for this
10	7580012S03	Keypad		ffix letter. No. HKNA356 Badio (Cable is used to remote mount the W5 and W7
11	4380019S02	Spacer, internal frame		ntrol Head.	
12	0310945A14	Screw, tapping (qty 7)			le (UCM) part numbers and descriptions are listed in
13	3280289L02	Gasket, housing	th	e Encryption chapter	of the service manual.



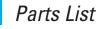


Mobile Accessories MOTOROLA

intelligence everywhere[™]



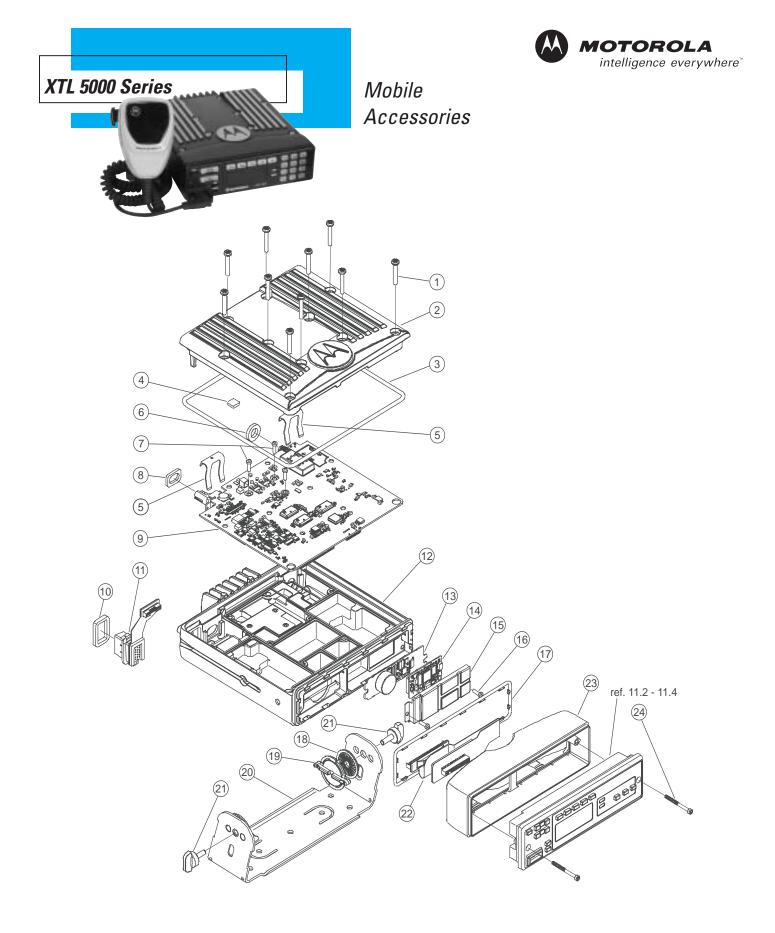




W9 Pushbutton Control Head

REF.			REF.		
N0.	PART NO.	DESCRIPTION	NO.	PART NO.	DESCRIPTION
1	1380087J01	Escutcheon	19	2680190P02	Shield, component side
2	HLN5083_	Button, Emergency	20	3205082E90	O-Ring "D" connector (qty 2)
	HLN5091_	Button, Dir	21	3380178M01	Nameplate
	HLN5066_	Button, Scan	22	0784323C01	Bracket, strain relief
	HLN5256_	Button, Srch	23	0310908A18	Screw, machine
	HLN5074_	Button, Call	24	HKN4356_	Cable, radio
	HLN5268_	Button, Page	25	HMN1050_	Kit, microphone
	HLN5259_	Button, RPGM		or	
	HLN5258_	Button, Site		HMN1080_	
	HLN5090_	Button, PHON		or	
	HLN5072_	Button, H/ L		HMN1061_	
	HLN5257_	Button, Lock	26	1580221J01	Housing, VIP connector (optional)
	HLN5076_	Button, RCL	27	7502118Z01	Cover, rubber dust (MIC)
	HLN5085_	Button, SQL	28	7502118Z02	Cover, rubber dust (VIP)
	HLN5078_	Button, Del	29	0310908A33	Screw, machine (qty 2)
	HLN5087_	Button, Home	30	3205198X01	Gasket, face
	HLN5079_	Button, Sel	31	1505199X05	Housing, back
	HLN5095_	Button, blank	32	2805778W01	Connector, mini "D" 50 contact
3	3880253K04	Plug	33	3205143X01	Gasket, "D" connector
4	3880195P03	Switch, mode rocker	34	3205143X01	Gasket, On/Off switch
5	3205145X01	Gasket, internal frame	35	3880128J01	Key, On/Off
6	6105126X01	Lightpipe, keypad	36,37	HCN4046E	W9 Control Head (Board Kit, includes items
7	7505127X01	Keypad			7, 8, 9, 13, 14, 16, 18, 19, 30 and 32)
8	7280242J01	Display, VF	38	0310945A14	Screw, tapping (qty 2)
9	7580094M05	Pad, shock (qty 3)	39	3880092J05	Key, blank
10	1405410X01	Insulator	40	3880195P02	Switch, volume rocker
11	4180042S01	Spring, leaf assembly	41	1505125X12	Housing, front
12	0380041S01	Screw, captive (qty 4)	42	3205144X01	Gasket, lens
13	6180026R02	Spacer, LED (8-position)	43	6105146X01	Lens, VF display
14	6180027R02	Spacer, LED (2-position)			
16	2680190P02	Shield, solder side (Includes two		T I I	
		1480269K01 insulators)		The latest version ki ïx letter.	t. When ordering, refer to your specific kit for this
17	0310945A11	Screw, tapping (qty 5)			e (UCM) part numbers and descriptions are listed in
18	3080034K01	Cable, flex			f the service manual.







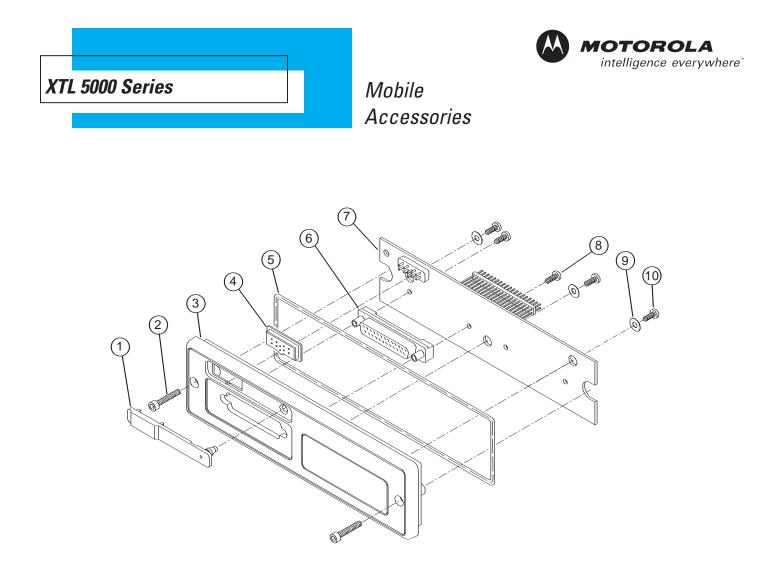




10-35W Radio

REF.			REF.		
NO.	PART NO.	DESCRIPTION	NO.	PART NO.	DESCRIPTION
1	0385870E01	Screw Assembly, top cover	17	HLN6876_	PCB Assembly, secure interface
2	1585860C02	Cover, millennium		or	(3-day key retention)
3	3285495E01	Seal, main O-ring		HLN6877_	PCB Assembly, secure interface
4	7585060F01	Pad, thermal, grey			(30-second key retention)
5	3285743E01	Seal, RF connector	18		Module, secure
6	0310907A20	Screw, M3X0.5X10 pan-head	19	2685498E01	Shield, secure
7	3285744E01	Seal, DC connector	20	0310907A20	Screw, M3X0.5X10, pan-head
8	4285702E01	Clip, RF/DC retention	21	3285471E01	Seal, headbridge
9	HUF4017_	PCB Assembly, main	22	3085020F01	Flex, dash mount
10	3085741E01	Connector, rear accessory port		or	
11	3285742E01	Seal, accessory		3085019F01	Flex, remote mount
12	0305760W02	Screw, M5.0X0.8X14.9 wing	23	1585245E01	Housing, headbridge
13	4305425W01	Spacer, inner	24	0380077M07	Screw, control head M3X35
14	4305426W03	Spacer, outer			
15	HLN6861_	Trunnion, millennium			
		includes 18 (x2), 19 (x2), AND 21 (x2)	Note: -T	he latest version kit	When ordering, refer to your specific kit for
16	2785862C02	Chassis, millennium		suffix letter.	





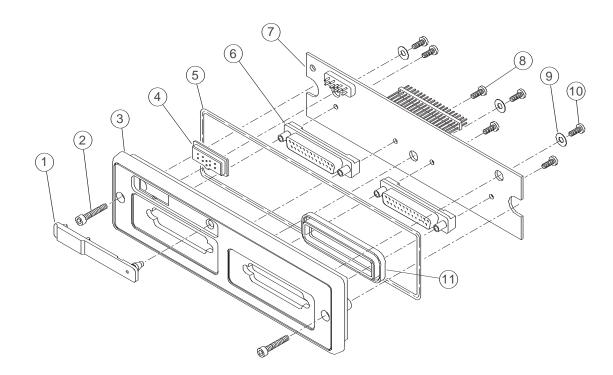
Motorcycle Interconnect Board and Assembly (HLN6365)

REF.		
NO.	PART NO.	DESCRIPTION
1	3880064P01	Cap, DVP connector
2	0380077M07	Screw, front mount
3	1580062P12	Housing, remote front
4	3280063P01	Gasket, DVP connector
5	3280289L02	Gasket, O-Ring
6	0980159P01	Connector, D-Sub
7	HLNxxxx_	Board, interconnect (See dealer for
		applicable kit number.)

REF. NO.	PART NO.	DESCRIPTION	
8	0300139581	Screw, mach 4-40X5/16 P	
9	0400131974	Washer, flt. 130.312	
10	0310945A11	Screw, tapping P3.12X1.27X8	

Note: _ = The latest version kit. When ordering, refer to your specific kit for this suffix letter.





Low- and Mid-Power Interconnect Board and Assembly (HLN6344)

REF. NO.	PART NO.	DESCRIPTION
 NU.	TAILI NO.	DESCHIETION
1	3880064P01	Cap, DVP connector
2	0380077M07	Screw, front mount
3	1580062P11	Housing, remote front
4	3280063P01	Gasket, DVP connector
5	3280289L02	Gasket, O-Ring
6	0980159P01	Connector D-Sub
7	HLNxxxx_	Board, interconnect (See dealer for
		applicable kit number.)
8	0300139581	Screw, mach 4-40X5/16 P

REF.		
NO.	PART NO.	DESCRIPTION
9	0400131974	Washer, flt. 130.312
10	0310945A11	Screw, tapping P3.12X1.27X8
11	3280025R01	Gasket, remote

NOT SHOWN

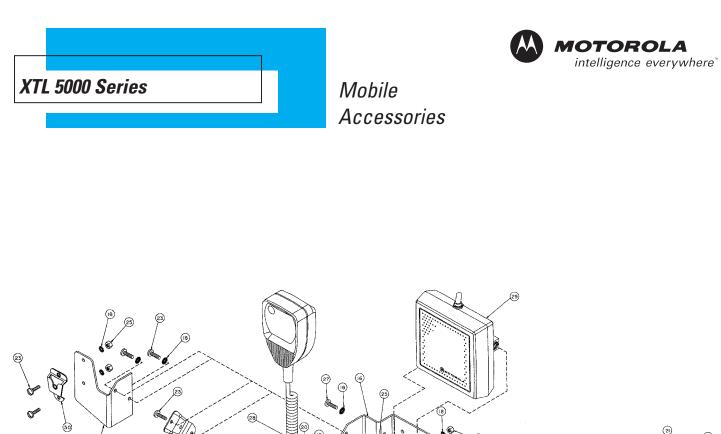
1580005G01*

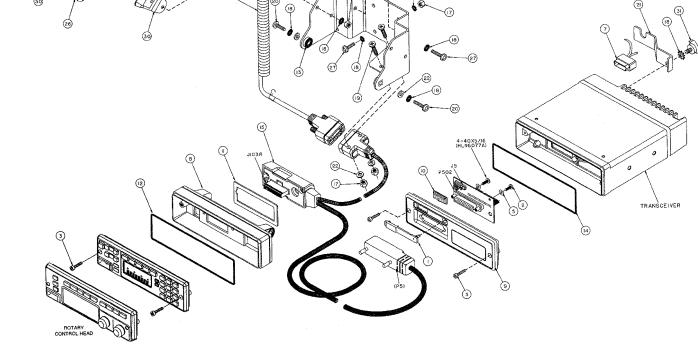
Note: _ = The latest version kit. When ordering, refer to your specific kit for this suffix letter.

Cover, dust

* = Used when the option cable is not used or when the radio is stowed.











Parts List

Motorcycle Radio Remote-Mount Control Head with Speaker & Microphone

REF.		
NO.	PART NO.	DESCRIPTION
_	See Model Chart	Motorcycle hardware kit SECURENET
-	See Model chart	Motorcycle hardware kit
1	3880064P01	Cap, SECURENET connector
3	0380077M01	Screw, front-mount (4 used)
7	HLN6890_	Cable, accessory, motorcycle
8	1580293L03	Housing, back remote rework
9	1580062P12	Housing, front remote SECURENET
10	3280063P01	Gasket, SECURENET
11	3280231M01	Gasket
12	3280289L02	Gasket, housing
13	4380128N01	Spacer, trunnion (2 used)
14	3285471E01	Seal, headbridge
15	See Model Chart	Control-head cable, 22-conductor
-	See Model Chart	Motorcycle mounting kit
16	0780200P01	Bracket, control-head / speaker-mounting
17	0205681N03	Nut, hex, M5 x 0.8-6H x 8.87 (6 used)
18	0400002647	Lockwasher #10 ext (14 used)
19	0380114M05	Screw, machine, M5 x 0.8 x 30 mm (2 used)
20	0380114M04	Screw, machine, M5 x 0.8 x 16 mm (2 used)
22	0400128991	Washer, 0.234 x 0.5 x 0.048 (4 used)
23	0307644M19	Screw, machine, 8-32 x 7/ 16 (4 used)
25	0200001355	Nut, hex, 8-32 x 5/ 16 x 1/ 8 (4 used)

REF.		
NO.	PART NO.	DESCRIPTION
26	0780201P01	Bracket, extension
27	0380114M03	Screw, machine, M5 x 0.8 x 12 mm (2 used)
28	See Model Chart	Microphone and coiled cord
29		Speaker (see page 219)
30	0180743T91	Spring and bracket eyelet (HLN5391A)
31	3085019F01	Remote flex
32	1585245E01	Housing, headbridge
33	HLN6884_	Motorcycle interconnect board
34	0380077M07	Screw, control-head, M3 x 35 mm

NON- REFERENCED ITEMS

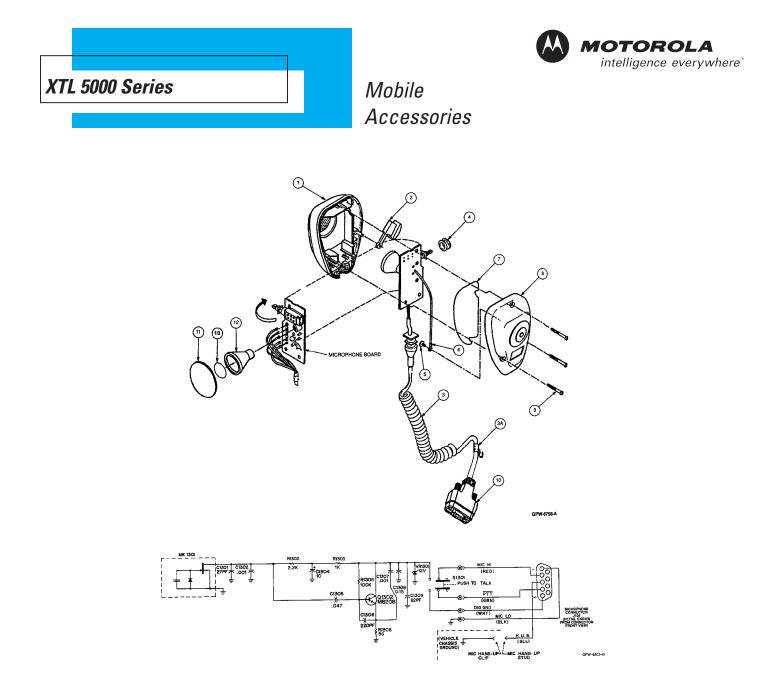
0312002A01	Screw, self-drilling (2 used)
0312002C01	Screw, self-drilling*
2900824456	Lug*
0780127N02	Trunnion, remote**

NOTE: _= The latest version kit. When ordering, refer to your specific kit for this suffix letter.

* = These parts are provided in hang- up clip it for mounting the hang-up clip on surfaces that are not metallic and/ or are not grounded to the motorcycle chassis.

**= Used to mount control head when speaker and control head are mounted separately.





HMN1062_ Motorcycle Microphone

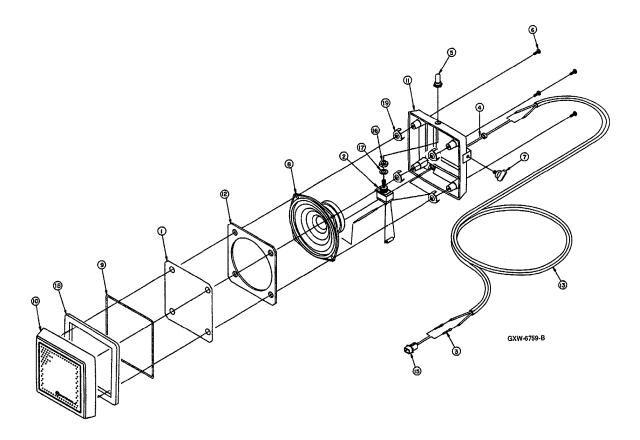
REF.			
 NO.	PART NO.	DESCRIPTION	
	HLN5459_	Microphone PC board	
		(see Detailed Service Manual)	
	See Model Chart	Hardware kit, motorcycle	
1	1500335M01	Front housing, microphone	
2	3880144D03	Button, microphone PTT	
3	3080144D03	Cable, coiled, includes:	
ЗA	4284061A03	Clamp, wire	
4	0580221K01	Grommet, PTT switch	
5	0310943M09	Screw, tapping, TT3 x 0.5 x 8	

	REF.		
_	NO.	PART NO.	DESCRIPTION
	6	3080206L01	Wire, PC board to weight
	7	3280058H03	Gasket, housing
	8	0180750T91	Rear housing, microphone
	9	0380076E04	Screw, metric H-LO (3 used)
	10	0980218J01	Receptacle, microphone
	11	3500008M02	Membrane
	12	0580148D01	Grommet, microphone cartridge
	13	3580089D01	Microphone felt



MOTOROLA intelligence everywhere*

Parts List



HSN6003_ Motorcycle Weather-Resistant Speaker

REF.			REF.		
NO.	PART NO.	DESCRIPTION	N0.	PART NO.	DESCRIPTION
1	3506850K01	Cloth grille	13	3083155H01	Cable, 2-conductor
2	4083477E03	Switch, toggle, SPST	15	1510183A18	Housing, connector, 2-contact
3	3910184A45	Contact, plug (2 used)	16	4083477E03	Nut
4	4282018H05	Cable retainer	17	0400001757	Washer
5	3206682F01	Seal, toggle switch	18	3280000S01	Gasket, speaker
6	0300140001	Screw, tapping, 6-19 x 7/ 8	19	0480299R01	Capsert (4 used)
7	0384244C06	Screw, wing, black shadow			
8	5084561B08	Speaker, 5-inch, 30 W			
9	3200046M04	Gasket	NON- R	EFERENCED ITEM	S
10	1300133M05	Bezel		0611086A27	Resistor, 47 ohm, ±5%, 1 W
11	1580099R02	Housing, speaker, weather- resistant		0780200E01	Trunnion bracket, speaker (not shown)
12	3206849K01	Gasket		0312002B14	Screw, self-drilling, 10-16 x 1 (3 used)



XTL 5000 Series

Mobile Accessories



<u>Microphones</u>

HMN1050D Desk Top Microphone (For Control Station Operation)

HMN1061A A Palm Mic for use with W9 Radio

HMN1079A Water Resistant Palm Microphone

HMN1080A Standard Palm Mic



Speakers

Speaker For Siren and Public Address



TDN6251A Siren Speaker Round with Chrome Finish

TDN6252A Siren Speaker Rectangular with Chrome Finish

TDN6253A Siren Speaker Underhood with Grey Finish

TDN6254A Siren Speaker Round with Grey Finish

External Speaker HSN4018B External Speaker



TDN6254A





Mobile Accessories



Miscellaneous Hardware

HLN6372A Key Lock Mount

HLN1224B Auxiliary Switch Panel (W591-W4, W5, W7)

HLN1342A Auxiliary Switch Panel (W591-W9)

Control Station Accessories



Emergency Switch



HLN5113B Emergency Footswitch; Enables user to send an emergency message to a console, where their unit ID can be displayed and an alarm sounded.

HLN6188A Pushbutton External Emergency

HLN5113B

Adapter Cables

Cables

HKN6158A Audio Cable Adapter

HKN6159A Adapter Cable Data

HKN4356B Radio Cable, 17 foot

Power Cables

HKN4191B Power supply cable - High power (60 watt) Power supply cable

HKN4192B 1-45W Power cable 20 foot; 12V

Remote Mount Cables

YKN4261A Front Control Head cable, 10 Foot

YKN4246A Front Control Head cable, 30 Foot

YKN4248A Front Control Head cable, 50 Foot

YKN4249A Front Control Head cable, 75 Foot

YKN4255A Front Control Head cable, 115 Foot

YKN4256A Front Control Head cable, 150 Foot



XTL 5000 Series



Antennas

Low Profile Antennas

VHF

HAD4006A 136-144MHz 1/4 Wave Roof Mount

HAD5007A 144-152MHz 1/4 Wave Roof Mount

HAD4008A 152-162MHz 1/4 Wave Roof Mount

HAD4009A 162-174MHz 1/4 Wave Roof Mount

HAD4006A



Low Profile Antennas

UHF

HAE6012A 380-420MHz 1/4 Wave Roof Mount

HAE4003A 450-470MHz 1/4 Wave Roof Mount

HAE6010A 380-420MHz 3.5dB Gain Roof Mount

HAE4012A 450-470MHz 3.5dB Gain Roof Mount

HAE6011A 380-420MHz 5.0dB Gain Roof Mount

RAE4014A 450-470MHz 5.0dB Gain Roof Mount

HAE6013A 380-470MHz Wideband

700/800MHz

HAF4013A 762-870MHz 3dB Gain Low Profile

HAF4014A 762-870MHz 3dB Gain Elevated Feed

HAF4015A 762-870MHz 3dB Gain Motorcycle Antenna

HAF4016A 762-870MHz 1/4 Wave Roof Mount

HAF4017A 762-870MHz 3dB Gain Collinear Roof Mount

HAF4018A 762-870MHz Low Profile Motorcycle Antenna







Service Aids, Manuals

Service Aids

RVN4186J Radio Service Software

HKN6155A Programming/Flash Cable

0180386A82 Anti-Static Grounding Kit

8180384N71 Chassis Eliminator

1185984D01 Electromagnetic Interference (EMI) Metallic Shielding Tape

0180320B16 Magnetic Screwdriver Set with Bits

6686119B01 Plastic Scrapping Tool

6680163F01 Removal and Insertion Tool



RSX4043A Roto Torq Adjustable Torque Driver

Manuals

6881096C68	User guide XTL 5000 W4 W5 W7
6881096C72	Installation Manual
6881096C73	Basic service manual

